





RESEARCHERS

for

Twitter is a great tool to use as a researcher to promote your outstanding research, connect with like-minded people, or just kick back on your well-earned lunch break.

We have put together a quick guide covering everything you need to know about Twitter - from starting your Twitter journey to getting the most out of the platform.

1. WHAT IS TWITTER?



Tweets

Tweets are short messages (fewer than 280 characters) for you to get your thoughts out into the world! They can contain emojis \bigcirc , images \blacksquare , GIFs and the everelusive #hashtag.



Timeline

Your timeline is where all the action happens!

 \square

Your Tweets and the Tweets from all the people you follow appear here, along with Tweets from some special guests.





Profile

Your profile is your personal space to make your own. Your profile is what people will see when they try to find you on Twitter. This is also where all your activity will be saved. Add a picture of yourself and an interesting bio to let the world know who you are and what you are passionate about.



 \bigcirc

2. WHY USE TWITTER?



Research

Twitter is a great place to find new and exciting research. Promote your own amazing research with the people in your field, the wider research community and beyond!





Network

Twitter is a very personal platform, which makes it ideal for establishing connections, keeping in touch with people and even applying for jobs.

Get involved, follow people and start a conversation.



Community

Twitter makes it easy to find other like-minded people whether you're doing some #RealTimeChem, you're #LGBTinSTEM or a #FirstGen researcher, there's a community out there for you.

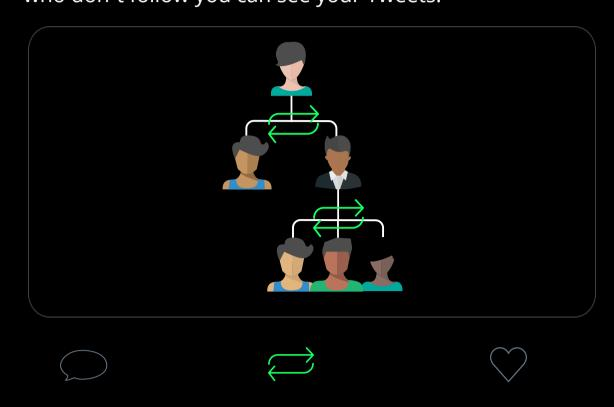




Retweet

Retweeting lets you share a Tweet with your followers.

The Tweet will appear on your profile as well as your on followers' timelines. This starts a ripple effect where people who don't follow you can see your Tweets.





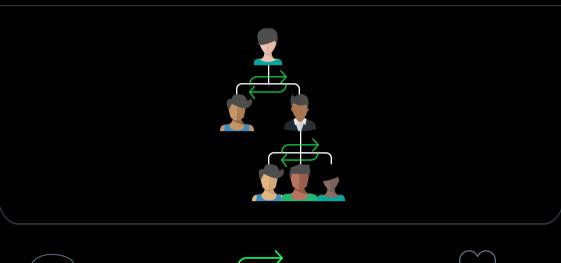
Retweet with Comment

Retweeting with comment lets you contribute to what you Retweet.



Retweet

Retweeting lets you share a Tweet with your followers. The Tweet will appear on your profile as well as your on followers' timelines. This starts a ripple effect where people who don't follow you can see your tweets.





Like

People Like Tweets for lots of reasons: to show a great Tweet some love, to save something for later or even to flag a Tweet to their followers.

All your liked Tweets are collected in the "Likes" section of your profile.

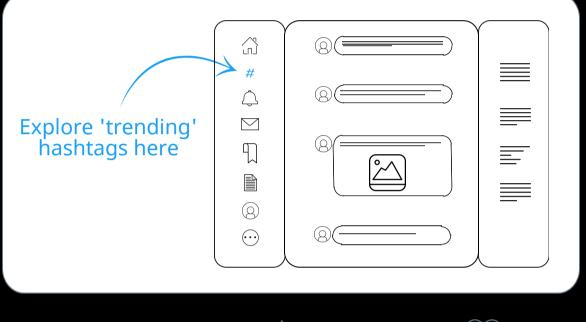


Hashtags

Clicking on a **#hashtag** takes you to a feed of Tweets relating to that hashtag.

You can also save hashtag searches that may be relevant to your work or interests.

This can be useful to view Tweets about a topic you are interested in from people who you don't follow. Adding hashtags in your Tweets helps others to find your content.





Reply

Respond to someone else's Tweet to; continue the conversation, add your own insight or mention (@UserName) someone to let them know about the Tweet.



Direct Message

Some profiles allow you to send messages privately - a great way to have more personal or extended conversations.



 \bigcirc

4. TOP TIPS



Know Your Purpose

Make it clear why you want to use Twitter - do you want to promote your research? Communicate your research? Or just relax on your lunch break? All are great, but they will change how you interact with the platform.



Know Your Audience

Knowing your audience will help you curate the right content in the right way.

 \square

The in-built analytics tool can help you learn all about your followers.


\sim	

	The analytics tool is here		
	\bigcirc		\bigtriangledown
#	Creative Ha Cramming lots of #0 will break up the #ff Instead, consider us that allow you to car	categorical hashtag low of your Tweet.	gs into your #Tweets selected hashtags et and be #original.
	characters! Tweets that contain more interactions t	thousand words a images have beer han those without. et accessible and in	nd you only have 280 n shown to generate clusive, be sure to add
	Manage Ex Personal Twitter action than personal accord Twitter's algorithm consistent number	counts tend to hav unts on other socia causes things to e	al media platforms. ither generate a
	5. GOC	D TWE	ETS
	Tone Unlike most of the t call for a personal a Generally, try to be subtle changes you the Tweet you want	nd informal tone. approachable and can make to create	friendly. There are
	Promoting Give a concise and so the entire paper (try Tag @collaborators, @funding_bodies. Use relevant #hasht Most importantly - a	simple overview to y not to give too m , @co-authors, @in tags to help others	stitutions and find your research.
	explain concepts to under 280 character	atform for Sci-Com experts and non-e rs.	m and allows you to xperts alike - all in nks to help explain the
	PhD Life Synthesised someth on a problem? Crea Share it with the wo	ted some coffee-b	n an award? Got stuck reak cartoons?
	Twitter has a large a to engage with the l	and diverse acader highs and lows of F	nic community ready PhD life.
	6. GET	<i>⇔</i> START	ED
	6. GET		All you'll need humber.



Add a Profile Photo

Upload a good-quality and clear photo of yourself. Top tip: try to not change it too often.



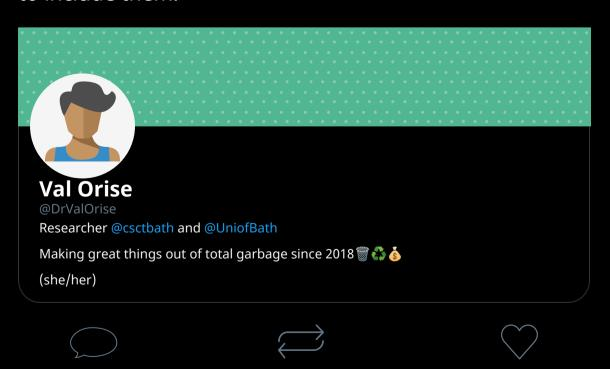


Write a Bio

Your bio tells people who you are. People will often read your bio before they decide to follow you. A good recipe for a bio is:

Who are you? What do you do? <u>Where do yo</u>u do it?

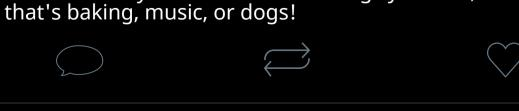
If you are comfortable adding pronouns, this is a great place to include them.





Add Interests

Twitter will ask you what your interests are and help you find relevant accounts. You don't have to just follow accounts relevant to your research - fill your timeline with things you love, whether





Follow People

Follow friends, colleagues, academics, journals, news sources and people of interest to populate your timeline.

The more people you follow the more interesting your Homefeed will be (you can refine this later to tailor your feed to the content you prefer).

To get you started we've made some Lists of great people to follow.



Choose a Handle

Your handle is your Twitter username. People can mention you @yourusername

. Good ideas are:

@FirstnameSurname@SurnameFirstname@Firstname_Surname

Less of a good idea is:

@SomethingEmbarrassingThatisPermenantandPublic93





Choose A Cover Photo

Your cover photo is a great way to decorate your profile and let people know more about who you are. Upload a good-quality landscape photo of something you





Set to Public

Twitter lets you set your account to private so that only certain people can interact with your content.

The beauty of Twitter is being able to share your content with the world, so we recommend having a public account. However, keep in mind that everyone can see what you post and interact with.



#HelloWorld!

You now know everything you need to get the most out of Twitter - you can find the latest research, get involved with your community and share your own great research.

Send your first Tweet and start your own Twitter journey.

To find out more about the world-changing research we do at the Centre for Sustainable and Circular Technologies, tune in to our social media by following the links below.





@CSCTBATH



@CSCTBATH





Centre for **Sustainable & Circular** Technologies



